THE UNIVERSITY OF THE STATE OF NEW YORK Regents of The University

LESTER W. YOUNG, JR., Chancellor, B.S., M.S., Ed.D.	Beechhurst
JOSEPHINE VICTORIA FINN, Vice Chancellor, B.A., J.D.	Monticello
ROGER TILLES, B.A., J.D.	Manhasset
CHRISTINE D. CEA, B.A., M.A., Ph.D.	Staten Island
WADE S. NORWOOD, B.A.	Rochester
KATHLEEN M. CASHIN, B.S., M.S., Ed.D.	Brooklyn
JAMES E. COTTRELL, B.S., M.D.	New York
JUDITH CHIN, B.S., M.S. in Ed.	Little Neck
BEVERLY L. OUDERKIRK, B.S. in Ed., M.S. in Ed.	Morristown
CATHERINE COLLINS, R.N., N.P., B.S., M.S. in Ed., Ed.D	Buffalo
NAN EILEEN MEAD, B.A., M.A.	Manhattan
ELIZABETH S. HAKANSON, A.S., B.A., M.S., C.A.S.	Syracuse
LUIS O. REYES, B.A., M.A., Ph.D.	New York
SUSAN W. MITTLER, B.S., M.S.	Ithaca
FRANCES G. WILLS, B.A., M.A., M.Ed., C.A.S., Ph.D	Ossining
RUTH B. TURNER, BSW, LCSW, M.Ed.	Rochester
ARAMINA VEGA FERRER, B.A., M.S. in Ed., Ph.D.	Bronx

Commissioner of Education and President of the University Be. . A. o A, B.A., M. . IN Ed., M. . IN Ed., M.Ed., Ed.D.

Senior Deputy Commissioner, Office of Education Policy Jame N. Bald IN


Deputy Commissioner, Office of P12 Instructional Services K

Table of Contents

	-			t Materials		2
	M					
А						
PT)	A	177)				
Ε γι	E .					
pl						
STEP TWO Plan Your		r-Based Fi	eld Testir	ng Schedule		5
-	A mm			IE) 504)		5
				, 301,		5
M I	rg .	А	mm		IE)	_
	•					
	A mm F			L		
	רם בי יין אוין אוין	<i>/</i>	א חיחי	***************************************		0
G	F III) 	D	PT1	11
STEP THR Prepare Y		uter-Base	d Field Te	esting Room		12
STEP FOU						10
Prepare Y	our Stude					
,						
j		,				
هٔ STEP FIVE	· -	Based Fiel	d Testina	Waterials		
هٔ STEP FIVE	omputer-l			Materials		
هٔ STEP FIVE	omputer-l			***************************************		14
هٔ STEP FIVE	omputer-l					14 14

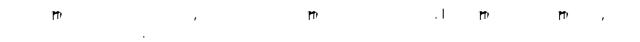
Appendix A:	New York State Practice Tests	. A -1
Appendix B:	Suggestions for Creating a Secure Computer-Based Field Testing Environment	. A- 5
Appendix C:		

Introduction



2022 G 3,8 E L A F 'D MM 2 E-B

STEP ONE Check Your Computer-Based Field Test **Materials**




For the teacher

Teacher's Directions for Computer-Based Field Testing

2022 G 3,8 E L A F 'D MM 2 E-B

STEP TWO Plan Your Computer-Based Field Testing Schedule



Read Aloud (by human): F 2022 G 3, 8 E L A F , A A (m) (171) 711711 mm ' IE) 504) . هج ا Text-to-Speech (TTS): F 2022 G 3, 8 E A F mm mm 71171 **m**: 1. 2. 3. 4. I ()

11111



More Information on Testing Accommodations for Students with IEPs and 504 Plans

M m m mm
E ' Testing Accommodations for Students with Disabilities Guidance Document

(:// . 12. . / / - mm - - - -2018. m).

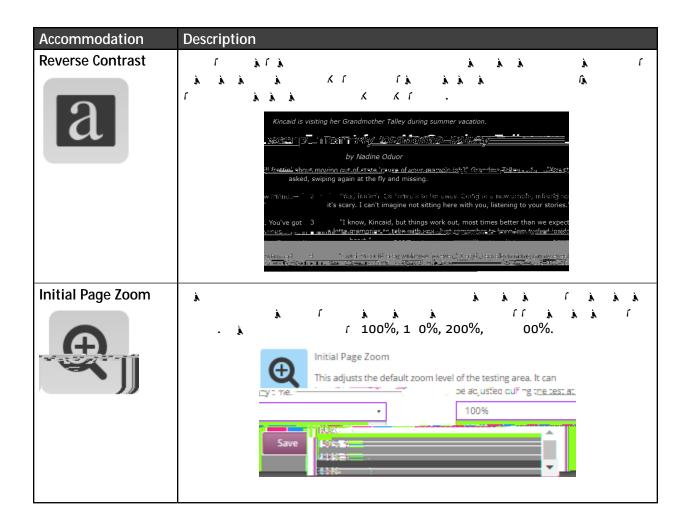
Testing Accommodations for English Language Learners

I m mm ELL School Administrator's Manual for Computer-Based Field Testing.

Computer-Based Field Testing Accommodations

1 D 71171 C (111) Α


m () A m) mm A m 117 mm A m




2022 G 3 8 E L A F 'D MM 2 E-B 9


10 2022 G 3,8 E L A F 'D C m -B F

Classroom Accommodations

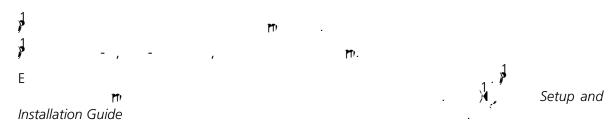





General Features and Tools of the Nextera™ Test Delivery System



STEP THREE Prepare Your Computer-Based Field **Testing Room**

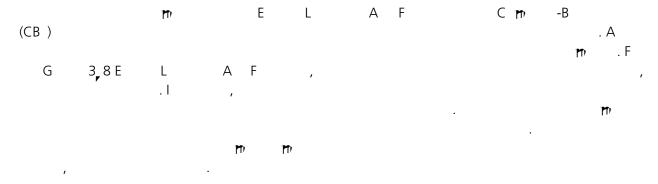


STEP FOUR Prepare Your Students




STEP FIVE Prepare Computer-Based Field Testing Materials

Scratch Paper



Student Login Tickets





L

3. View

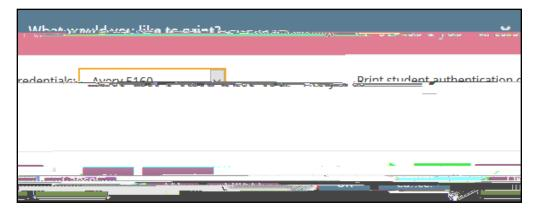


4. Login Tickets.



5. **applicable form**.

OK. 6.

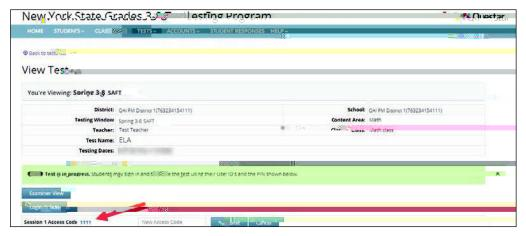


Print function 7. Ε **m** . 3. **View**



4. Session Access Code

7)



Proctor PIN

I -



771

11

Administer the 2022 Grades 3–8 English Language Arts Computer-Based Field Test

Please read these directions carefully before administering the field tests. When you administer the field tests, the directions you are to read aloud are preceded by **SAY**. Read all directions to the students at a moderate, steady pace. The italicized instructions to teachers should **not** be read aloud.

Before you begin the field tests, make sure you have the student login tickets for each student, scratch paper for each student, the Session Access Code, and the Proctor PIN.

At the beginning of the field test administration, proctors must read the following statement to all students taking State tests:

- SAY You cannot have any personal communications device, other than the device on which you are taking the test, including a cell phone, with you during this test or during any breaks, such as a restroom visit. Such devices include, but are not limited to:
 - z Cell phones
 - z iPods and MP3 players
 - z iPads, tablets, and other eReaders
 - Laptops, notebooks, or any other personal computing devices
 - Cameras, other photographic equipment, and scanning devices
 - Wearable devices/smart wearables, including smart watches and health wearables with a display
 - Headphones, headsets, or in-ear headphones such as earbuds, and
 - Any other device capable of recording audio, photographic, or video content, or capable of viewing or playing back such content, or sending/receiving text, audio, or video messages

If you brought any of these items to the building today, and have not already stored it in your locker or turned it over to me, a test monitor, or school official, you must give it to me now. You may not keep your cell phone or any of these items with you, or near you, including in your pockets, backpack, desk, etc. Is there anyone who needs to give me any of these items now?

This is your last opportunity to do so before the test begins.

Repeat list of devices. Pick up devices from students and return them after testing.

F

SAY Today, you will be taking the 2022 Grade [say appropriate grade] English Language Arts Field Test.

You will read some passages and answer questions about what you have read. You must type your answers in the online test.

Distribute one clean page of lined scratch paper to each student.

SAY You may use this scratch paper to take notes as you take the test. You must record your final answer for each test question in the online test. Anything that you write on the scratch paper will not count toward your final score. This scratch paper must be returned to me after you complete your test. If you need additional scratch paper while you are taking the test, please raise your hand.

Provide students with their secure student login tickets.

SAY On your computer screen, locate the pinwheel or the icon titled "Questar Secure Browser."

Double-click this icon and the online test will launch.

SAY Look at the NYSSIS ID on your student login ticket. Type that NYSSIS ID in the field titled "NYSSIS ID."

Now select the "Password" field. Type in your password. Your password is also on your student login ticket.

Does anyone have any questions or need help finding the information you need to enter?

Pause for questions.


SAY

If the date of birth or teacher's name is incorrect, or the student's name is misspelled, document the error and notify the School Test Coordinator after the test has ended. The student should begin testing and the

2022 G 3,8 E L A F 'D MM 2 E-B 21


SAY Now select "End Directions." You should now see a screen asking for the Session Access Code. I will provide you the session access code in a moment.

Sample Access Code page:



SAY Once you finish your test, you may check your work. To review your test before submitting it, select the "Review" button. It will help you to see if you have answered all the questions. You can go back to a question by clicking on the question number. Then select "Review" again to return to the Review screen. When you have reviewed your test and are ready to submit it, please raise your hand. Before you select the "Submit" button, you the ease raise you o0re you select the

Sample screen:



SAY Please select "Start test."

The next screen confirms you are taking the [

Students should remain quietly at their workstations after they have submitted the field test. Students who finish the field test before other students should check their work before submitting it. Proctors should review the **Review screen** with the student to ensure the student has answered all of the questions before the student selects **Submit test**. Once the student checks their work, or chooses not to, field test materials may be collected by the proctor. The proctor may collect the student login tickets and scratch paper once a student submits the field test.

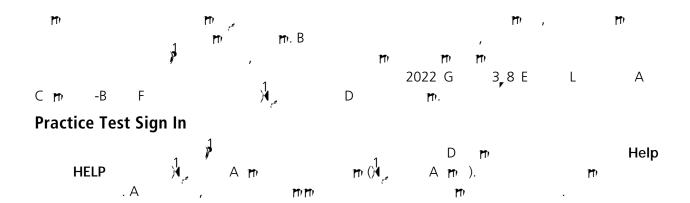
After a student's field test materials are collected, that student may be permitted to read silently. This privilege is granted at the discretion of each school. No talking and no other schoolwork is permitted. Once all students complete the field test, you may end the session.

If the field test is administered in a large-group setting, school administrators may prefer to allow students to submit their field tests as they finish and then leave the room. If so, take care that students leave the room as quietly as possible so as not to disturb the students who are still working on the field test.

Ensure all students return the scratch paper and student login tickets to you. These materials are considered secure materials and need to be destroyed. Follow security procedures established by your principal or school administrator for returning secure field test materials.

Appendices


Appendix A: New York State Practice Tests




C m . m . m .



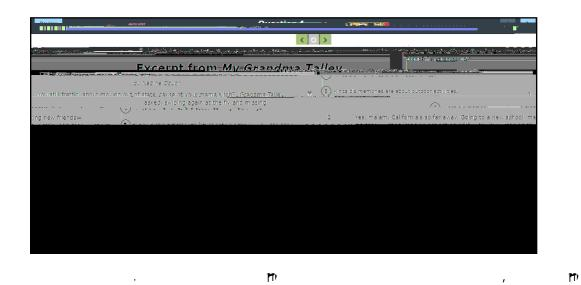
Start test _______m.



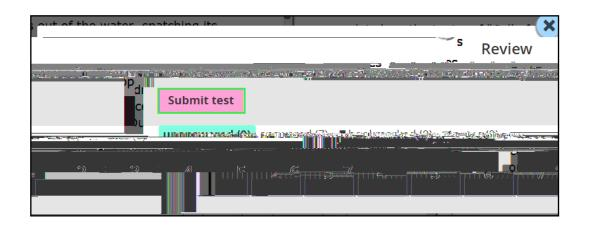
m D m -



, Practice Test . A \mathbf{Review} .



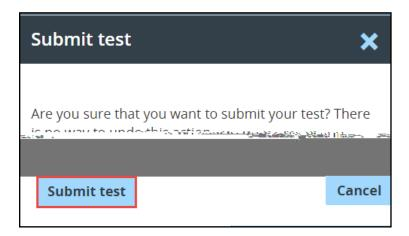
Submit test.



2022 G 3,8 E L A F 'D MM 2 E-B


A-3

A m m . D Submit test. Cancel



A m n Sign out Take Another Test.

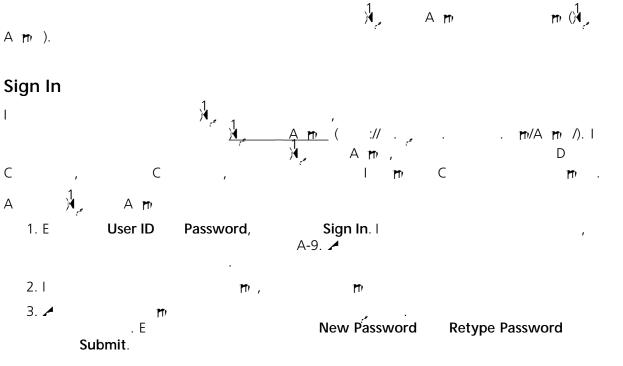
Appendix B: Suggestions for Creating a Secure Computer-Based Field Testing Environment



Appendix C: Pausing and Reactivating a


Appendix D: Sign In/Sign Out

Overview



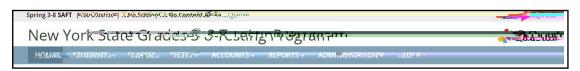


4. F check box I' Cm 77 . A I Agree.



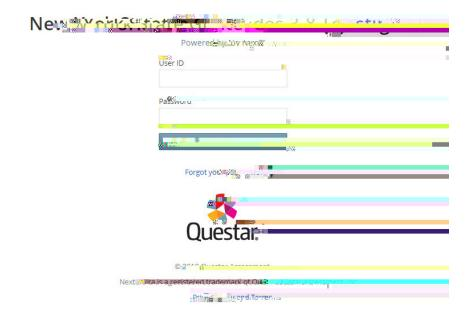
Sign Out

Sign Out Am, Sign Out m



Forgot Your Password?

	, . E	New Password	Retype Password
Submit.			
1	:		
	Forgot your password?		

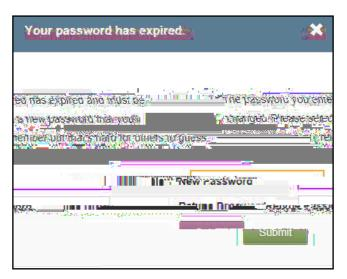


2022 G 3,8 E L A F 'D MM 2 E-B A-9


 $m{\wedge}$ m . Yes

пено предоставляющий предоставлени предоставляющий предоставляющий предоставляющий предоставля






F , C m , check box I' I Agree.




Appendix E: Roles, Responsibilities, and **Permissions in Nextera[™] Administration System for Computer-Based Testing**



Principal (PRN) Н C СВ A m **School Test Coordinator (STC)** Η 111 C СВ C **Building Level User (BLU)** C C C I C C СВ **School Information Technology Coordinator (SITC)** 1 777 C Μ C C СВ Teacher (TA) 117 777 C C 717 Teacher's Directions for Computer-Based Field Testing 777

2022 G 3,8 E L A F 'D M 2 E-B A-13

Appendix F: General Features and Tools of the Nextera[™] Test Delivery System

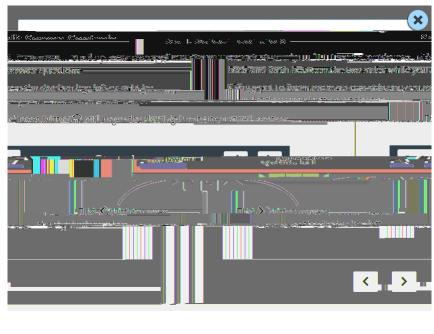


General Features of the Nextera™ Test Delivery System

10.5 0 0 10.5 70 595 Α

2022 G 3,8 E L A F ' D MM 2 2 E-B A-15

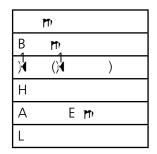
Split Screen Controls



Α G 3,8E L A F . 1

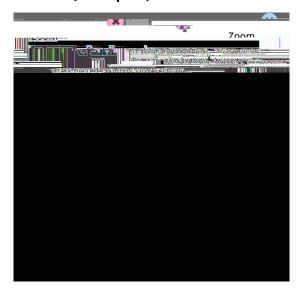
General Tools


Α 11 D 177. 3,8E L G A F



1

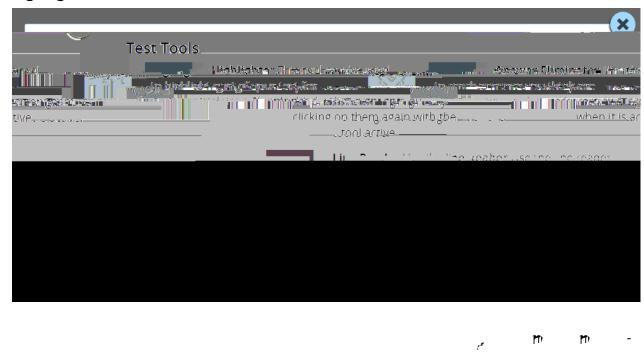
Zoom, Bookmark, and Note (Notepad)





2022 G 3,8 E L A F 'D MM 2 E-B


Highlighter, Answer Eliminator, and Line Reader

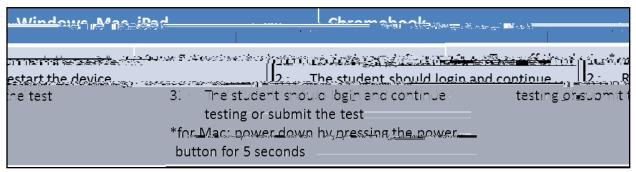


2022 G 3,8 E L A F 'D MM 2 E-B

A-19

Issues During Field Testing





Field test content, student login tickets, Session Access Codes, and Proctor PINs must be kept secure. You are not to discuss the field test or photocopy the student login tickets, as the security of the field test could be breached. However, school personnel may make photocopies of this *Teacher's Directions* if additional copies are needed.



2022 Grades 3-8 English Language Arts Field Tests Teacher's Directions for Computer-Based Field Testing May 16-June 3, 2022

